

# HEALTHTRACKER<sup>TM</sup> INTEGRATION USER GUIDE

**V21.2 & later** 

# ©2022 TELSTRA HEALTH PTY LTD (ABN 38 163 077 236) All rights reserved. This work is copyright. Apart from any use as permitted under the Copyright Act 1968, information contained within this manual cannot be used for any other purpose other than the purpose for which it was released. No part of this publication may be reproduced, stored in a retrieval system, or transmitted in any form or by any means, electronic, mechanical, photocopying, recording or otherwise, without the written permission of Telstra Corporation Limited. Words mentioned in this book that are known to be trademarks, whether registered or unregistered, have been capitalised or

use initial capitals. Terms identified as trademarks include Microsoft®, Microsoft Windows®.

# Contents

	2
List of Tables	
HealthTracker	5
Enable HealthTracker	7
Use HealthTracker	9
Review HealthTracker report	12
Support	21
Glossary	24
Index	a
Notices, acknowledgements and attributions	2

# List of Tables

Table 1: Family history	clinical items referenced	f by HealthTracker 8	3
-------------------------	---------------------------	----------------------	---

# HealthTracker

Communicare can be integrated with The George Institute HealthTracker<sup>™</sup>, a decision support system developed by the researchers at The George Institute for Global Health to assist primary care health staff in best practice management and prevention of cardiovascular disease, diabetes and chronic kidney disease.

Clinicians can use the Communicare HealthTracker to generate an interactive health risk assessment which shows recommendations based on guidelines. They can demonstrate to patients how reducing a risk factor such as smoking can affect that patient's risk and provide tailored advice to patients to assist with the management and prevention of cardiovascular disease, diabetes and chronic kidney disease.

The interactive report uses the qualifiers and measurements recorded in the **George Institute HealthTracker** clinical item.

There is no cost to Communicare sites for the implementation, training and use of the HealthTracker™ tool.

# Healthtracker details

Cardiovascular Risk is calculated using the Framingham Risk Equation and Diabetes Risk is calculated using the AUSDRISK $^{\text{TM}}$  tool.

Recommendations from current Australian guidelines are incorporated into a single algorithm to provide tailored management support. The following guidelines have been used in the development of the HealthTracker $^{\text{TM}}$  algorithm:

- National Vascular Disease Prevention Alliance Guidelines for the management of absolute cardiovascular risk (2012)
- National Heart Foundation Guide to the management of hypertension in Adults (2016)
- National Heart Foundation Reducing risk in heart disease: an expert guide to clinical practice for secondary prevention of coronary heart disease (2012)
- National Heart Foundation/Cardiac Society of Australia and New Zealand Guidelines for Atrial Fibrillation (2018)
- Royal Australian College of General Practitioners Management of type 2 diabetes: A handbook for general practice (2020)
- Royal Australian College of General Practitioners Guidelines for preventive activities in general practice 9th edition (2018)

- Kidney Health Australia Chronic Kidney Disease Management in Primary Care 4th edition (2020)
- Australian Stroke Foundation Clinical Guidelines for Stroke Management (2020)
- 2018 NACCHO/ RACGP National guide to a preventive health assessment for Aboriginal and Torres Strait Islander people

HealthTracker<sup>™</sup> has been extensively evaluated in a large cluster randomised controlled trial involving 40 General Practices and 20 Aboriginal Community Controlled Health Services in NSW and Queensland. It was associated with improvements in guideline-recommended screening for CVD risk and improved prescribing, particularly for people at high CVD risk who were not receiving guideline-recommended medications, see https://www.ahajournals.org/doi/10.1161/CIRCOUTCOMES.114.001235. The intervention was also found to be highly cost effective, see https://www.mja.com.au/journal/2020/213/2/computerguided-quality-improvement-tool-primary-health-care-cost-effectiveness.

### HealthTracker data privacy and security

The George Institute has strict privacy requirements for handling data and fully complies with the Australian Privacy Principles and laws. Deidentified data is securely sent to The George Institute's servers, which are located within an ISO 27001 certified data centre in Sydney. The servers process the data through the HealthTracker™ rules engine to generate the results. No data is retained by The George Institute at the completion of this process.

### HealthTracker training

Training in how to use the George Institute HealthTracker<sup>™</sup> will be conducted by The George Institute remotely, ideally in small group sessions. Training must be completed before the **George Institute HealthTracker** clinical item is enabled for your site.

Information describing the HealthTracker<sup>™</sup> included by Communicare is an overview only. More in-depth information about the functionality and use of the HealthTracker<sup>™</sup> will be covered in the training provided by The George Institute.

For an overview of the George Institute HealthTracker<sup>™</sup> in Communicare, see https://youtu.be/FSumkO2lF4c.

# Enable HealthTracker

After your site has completed training in how to use the George Institute HealthTracker™ tool, configure HealthTracker integration in Communicare.

### About this task

Configuration must be completed by a Communicare Administrator.

### **Procedure**

To enable the HealthTracker dataset in Communicare:

- 1. Enable the George Institute HealthTracker dataset:
  - a. Select **File > System Parameters > System** tab.
  - b. In the **Datasets** section, set **The George Institute**.
  - c. Click **Save** and enter the daily authority code provided to you by Communicare Support.
- 2. Enable the George Institute HealthTracker Dataset in Communicare:
  - a. Ensure that no-one is using the Communicare server or clients.
  - b. From the Communicare installation folder, run CCCentralDataUpdate.exe.



### Tip:

The central database can be found at C:\Data\CENTRAL.fdb.

3. The HealthTracker report references a number of family history clinical items. Add the following clinical items to **File > Reference Tables > Clinical Item Types** if they do not already exist, using the following values:

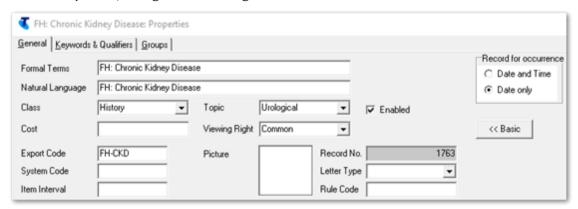


Table 1. Family history clinical items referenced by HealthTracker

Formal Terms	Topic	Export Code
FH: Chronic Kidney Disease	Urological	FH-CKD
FH: Diabetes Mellitus	Endocrine, Metabolic and Nutritional	FH-DIAB
FH: Cardiovascular Disease <60	Cardiovascular	FH-CVD
FH: Myocardial Infarction 45-60	Cardiovascular	FH-MI45+
FH: Myocardial Infarction <45	Cardiovascular	FH-MI45-
FH: Myocardial Infarction >60	Cardiovascular	FH-MI60+

For all clinical items, ensure the following fields are also set:

- Natural Language use the value used in Formal Terms
- Class set to History
- Viewing Right set to Common
- Set Summary, Date only, Enabled

### Results

The HealthTracker dataset is enabled.

Communicare Support configure the integration settings. To view the settings, select **File > System Parameters > HealthTracker** tab. Do not change these settings unless instructed to by Communicare Support or our technical teams.

### What to do next



### Note:

Add the Risk Dial Web Service URL as a Trusted Site to each user's internet browser settings.

George Institute has assigned rulesets to Communicare on the HealthTracker Service Platform which is available for integration and consumption. It has input and output requirements, all accessible using the same Service API. The health assessment result is available to Communicare for users to interpret and can also be saved as part of a patient clinical record.

# Use HealthTracker

When HealthTracker<sup>™</sup> configuration is complete, clinicians can add the **George Institute HealthTracker** clinical item to a patient clinical record and generate a HealthTracker<sup>™</sup>
report.

### About this task



### Note:

By using George Institute HealthTracker clinical item, the user is bound by the George Institute terms and conditions of use. To read the full terms and conditions, in the **George Institute HealthTracker** clinical item, double-click the red disclaimer text at the top of the window.

In Communicare, the **George Institute HealthTracker** clinical item can be used in the same way as any other clinical item.

### **Procedure**

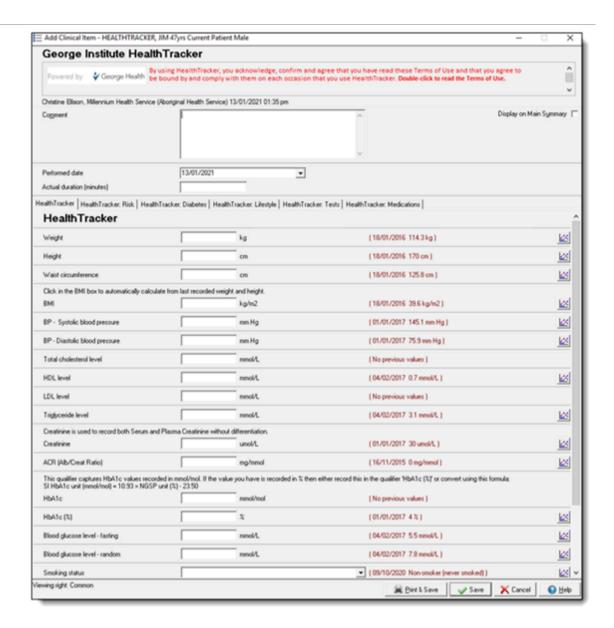
To add the **George Institute HealthTracker** clinical item:

- 1. In Communicare, in a patient's clinical record, click **Eclinical Item**.
- 2. In the **Clinical Terms Browser**, in the **Search-words** field, enter George and select **George Institute HealthTracker**.
- 3. In the George Institute HealthTracker clinical item, double-click the red disclaimer text at the top of the window and read the terms and conditions of use.
- 4. Complete the information on the **HealthTracker** tab or section.



### Tip:

Information on the other tabs is provided by The George Institute after a patient's information is sent to them.



To provide the most accurate report the following qualifiers and data elements are required:

- Items required for the CVD risk calculation:
  - Age
  - Sex
  - Total cholesterol
  - HDL
  - Blood pressure
  - Smoking status
- ∘ For other HealthTracker™recommendations, also include:
  - Aboriginal or Torres Strait Islander status/ethnicity
  - Weight, height

- Diabetes-related risk factors, such as, Albuminuria (ACR), Fasting blood glucose, HbA1c
- CKD-related risk factors, such as, Creatinine
- CVD-related risk factors, such as, LDL, Triglycerides
- Other relevant history:
  - Past medical history
  - Medications
  - Family history recorded in the following Family History clinical items:
    - FH: Chronic Kidney Disease
    - FH: Diabetes Mellitus
    - FH: Cardiovascular Disease <60
    - FH: Myocardial Infarction 45-60
    - FH: Myocardial Infarction <45
    - FH: Myocardial Infarction >60

### When adding information:

- The latest recorded qualifier measurements are displayed in red text next to the data entry field. Enter new measurements in the input fields during a service.
- If a new qualifier measurement is not added, Communicare sends the latest existing qualifier measurement to the HealthTracker system for inclusion in the report.
- 5. When you have provided sufficient information, at the bottom of the clinical item, click Send to George Institute.

### **Results**

The data you provided is sent in an encrypted form for analysis by the HealthTracker™ algorithm.

Based on the patient's qualifier measurements, history, biographics, medications and conditions, the HealthTracker™ produces an interactive report and displays it in the default browser. The report may take several seconds to generate, and the **Communicating with George Institute** window is displayed until the results are returned.



# Note:

To interact with the HealthTracker tool, the patient sex must be set to either male of female. If sex is set to anything else in the patient biographics, a warning is displayed when you attempt to generate the report from the clinical item.

Error and warning messages may be encountered when submitting the clinical item to George Institute HealthTracker service. Below are the types of messages a user can receive as part of the submission:

- Error 101 shown when the service encounters an error while accessing the database
- Error 102 shown when the service encounters an error while accessing the George Institute HealthTracker Service
- Error 103 shown when the service encounters an error related to data validity and when the service response status code is non-200
- Error 104 shown when the required settings for George Institute HealthTracker Service are not set
- Warning shown when the value of an input qualifier falls outside the valid range

### What to do next

Review the report. The report can be used interactively: demonstrate to patients how reducing a risk factor such as smoking can affect the patient's risk and provide tailored advice to assist with the management and prevention of cardiovascular disease, diabetes and chronic kidney disease.

If required, based on your review, edit the output qualifier fields and add notes or additional information before saving the clinical item. The returned results become part of the clinical item record for the patient. Details are also saved as a progress note.



### Note:

The progress note is the only record of what was displayed in the HealthTracker™ reports. No data is kept by The George Institute after the report is closed.

# Review HealthTracker report

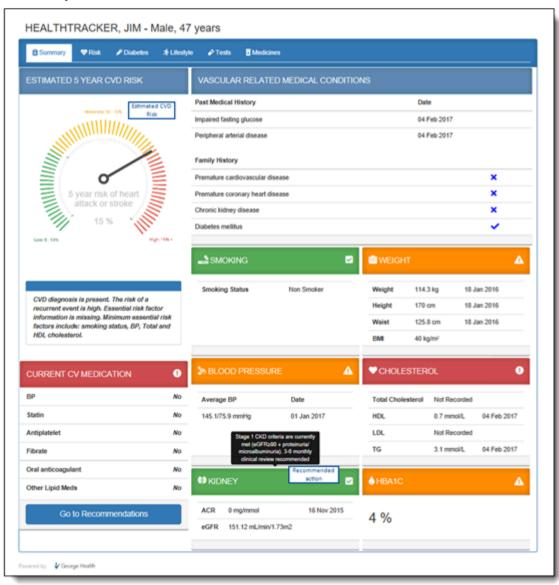
The George Institute HealthTracker<sup>™</sup> displays results for a patient in the default browser.

Use the interactive graphical display to explain to patients their cardiovascular, diabetes and kidney disease risks. This allows the patient and health professional to assess current and projected risk and to perform "what if" scenarios. For example, the effects on future risk if the patient can stop smoking, and so on.

On all tabs, the recommendation status is displayed using traffic light colours:

- Green the measurement or findings are in the normal acceptable range
- Orange the measurement or findings are above the normal acceptable range. This serves as a warning and should prompt recommendations.
- Red the measurement or findings are on high and should be acted on
- Blue the measurement or findings are unknown or an assessment or recommendation can't be provided

### Summary

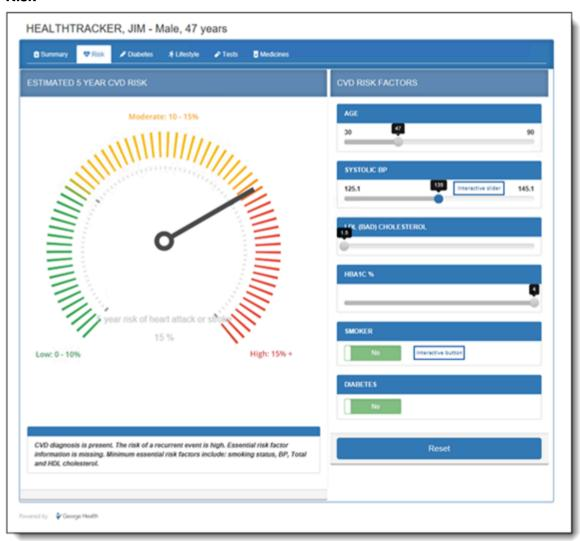


The **Summary** tab displays the following information for the patient:

- An estimated 5-year CVD risk percentage and recommendation.
- Current CV medications.

- CV-related medical conditions both past and family history related conditions.
- Current smoking status and recommendation.
- Current weight related data and recommendation.
- Current blood pressure related data and recommendation.
- Current cholesterol related data and recommendation.
- Current kidney related data and recommendation.
- Current diabetes related data and recommendation.

### Risk



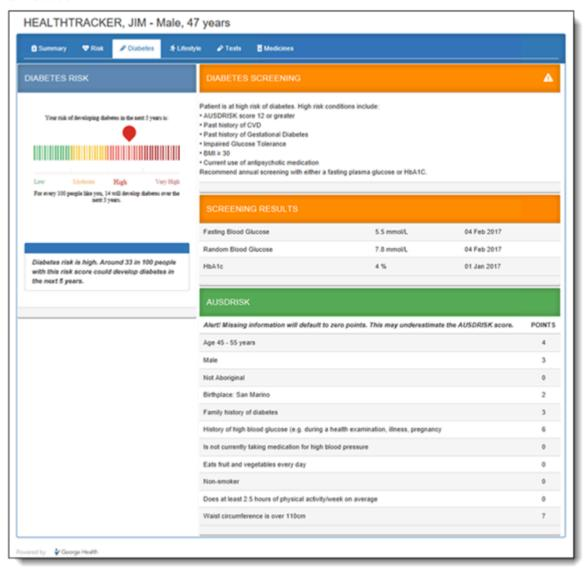
The **Risk** tab presents the estimated cardiovascular disease risk for the patient.

Adjust the risk factors such as Age, SBP, Cholesterol (LDL), HbA1c, Smoking status and Diabetes and observe the impact on a patient's risk percentage and any associated recommendations. The risk dial sliders for SBP, Cholesterol (LDL) and HbA1c qualifiers can only be lowered.

Conditions are also implied to control the behaviour and value of each qualifier. The availability of the sliders for each qualifier depends on other qualifier values:

- Age
- The range should be from 30 to 90 years
- If patient has CVD or a clinically high-risk condition, slider should be disabled.
- Systolic BP
  - Only enable when SBP is above 110mmHg
  - Show current value as upper limit
- Cholesterol (LDL)
  - Only enable when LDL is above 1.5mmol/L
  - Show current value as upper limit
- Smoker
  - This is a simple on and off slider
  - Only enable when the patient is a current smoker
- Diabetes
  - This is a simple on and off slider
  - Only enable when the patient has diabetes
- HbA1c
  - Only enable when the patient has diabetes and HbA1c is above 6%
  - Show current value as the upper limit

### **Diabetes**



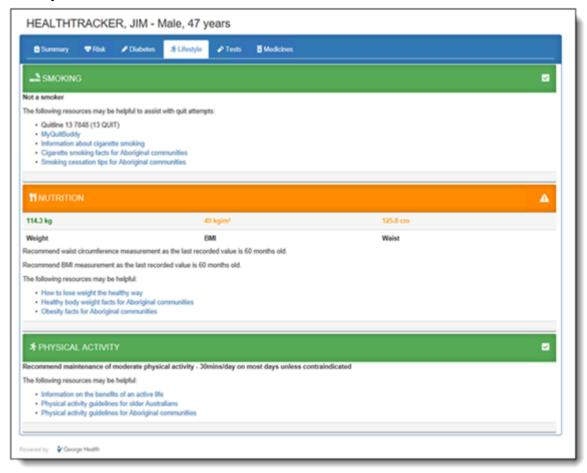
The contents of the **Diabetes** tab depends on whether the patient has Diabetes or not.

- If a patient has diabetes, the **Diabetes management** page shows the diagnosis record and any recommendations including medicines that will help in managing the diabetes level. It also includes recommendations for:
  - Retinopathy
  - Foot Assessment
  - Foot Risk Calculator result
  - Neuropathy
- If a patient has not been diagnosed with Diabetes, the **Diabetes screening** page is displayed which describes the patient's diabetes risk, screening results and

the relevant AUSDRISK points. It provides a 5-year diabetes risk calculation and recommendation. It also includes the following information:

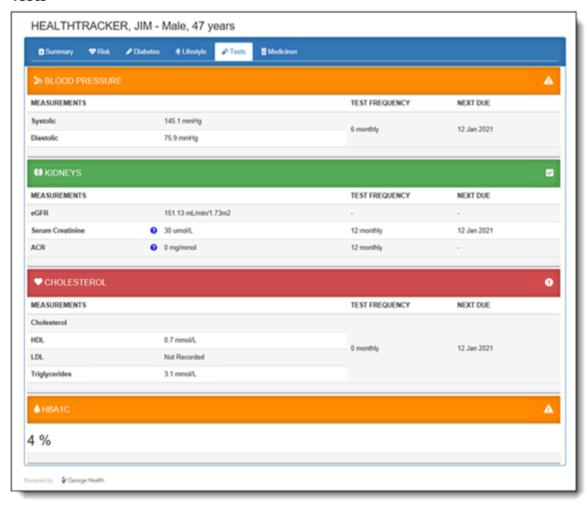
- Diabetes Screening recommendation
- Diabetes screening results
- Diabetes risk points which are based on the following criteria:
  - Age
  - Sex
  - Aboriginal and Torres Strait Islander (Australia)
  - Birthplace
  - Family history of Diabetes
  - Family history of High blood glucose
  - High Blood pressure medication
  - Fruits and Vegetable consumption
  - Smoking status
  - Physical exercise
  - Waist measurement

# Lifestyle



The **Lifestyle** tab describes the patient's lifestyle and provides recommendations about smoking status, diet, and physical activity.

### **Tests**



The **Tests** tab describes the patient's latest blood pressure, kidney, cholesterol and HBA1C test results and the recommended follow up test date.

### **Medicines**



The **Medicines** tab describes the recommended medications based on the patient's conditions and qualifiers, related to the following:

- Blood Pressure assessment for BP lowering is done based on patient's current medication related to BP.
- Cholesterol assessment for Statin, Fibrate, Target LDL and Target HDL are done based on patient's current medication related to Cholesterol.
- Antithrombotic assessment for Anti-platelet and Oral anti-coagulant are done based on patient's current medication related to HbA1c.

# Support

If you run into problems using Communicare, you can always get help from us.

For help and support, go the Communicare User Portal - Help and Support tab for general information and further links.

If you still need help, create a support request and we'll get back to you.

Include as much information in the request as you can and follow these guidelines:

- If you include patient information, for patient confidentiality, use the Patient ID instead of the patient's name.
- If you include screenshots, ensure that you conceal both the patient's name and dateof-birth.



### Fastpath:

For urgent problems or issues with using the portal, call 1800 798 441 to speak to a support team member.

If reporting a problem, before contacting us, try to replicate the problem. It also helps to write down the problem and the circumstances under which it occurred.

# Release Notes

Release notes for all versions of Communicare are available on the Knowledge Centre.

To open the release notes for the latest version of Communicare:

- On the Communicare User Portal > Help and Support https://communicareportal.telstrahealth.com/help-and-support/ tab, in the Knowledge Centre tile, click Learn More.
- 2. In the Knowledge Centre https://communicare-portal.telstrahealth.com/knowledge/, from the main menu, select **Support > Release Notes >** required release notes version.



### Tip:

Release notes for the latest version are listed first.

If you are using an older version of Communicare and want to refer to release notes for that version, the release notes are included with the latest version. However, to display the Knowledge Centre for your version of Communicare, in the Knowledge Centre, on the right side of the main menu, select your version of Communicare.



## Quick links to release notes

- Version 21.x:
  - o V21.3
  - V21.2
  - V21.1
- Version 20.x
  - V20.2
- Version 19.x
  - o V19.2
  - o V19.1
- Older versions

# **Training**

If you want someone to teach you how to use Communicare, from beginners to advanced users, try our training.

We can organise someone to come to you, or you can access our eLearning.



### Tip:

Check our eLearning site regularly for our invaluable *Tips and Tricks*.

# Request Remote Assistance

Run Teamviewer for quick support or request remote assistance.

Requesting Remote Assistance will allow Communicare Support to have a live view of your screen so we can help you better.

To run remote assistance, when instructed by Communicare Support, in Communicare, select **Help > Request Remote Assistance**.

In order to invoke Request Remote Assistance, on your keyboard, press CTRL+F2.

# Glossary

# Glossary

# Active medication

For prescribed regular medications, medications that are not expired, stopped or deleted.

# Administer

The act of applying a medication directly to a patient. For example, when a nurse gives a patient an injection.

# Administrative Encounter Place

A group of encounter places defined for administrative or reporting purposes.

## AIR Encounter

A visit to a vaccination provider where one or more episodes (vaccines) are administered to the patient.

# AIR Episode

The actual immunisation provided to the patient, by the vaccination provider. An AIR Encounter must have a minimum of one episode, and a maximum of five episodes.

# **Biographics**

General information about a patient, such as names, addresses, Medicare Number, and so on.

# Class

A group of clinical item types that have common properties and attributes or data values.

# Clinical item

A record of any event on a patient record, either actual or a planned recall, such as a disease, immunisation, procedure, medication prescribed, and so on. Clinical Items in Communicare are coded according to ICPC-2 PLUS.

# Clinical item keywords

Specific words that can be used to locate Clinical Item types.

## Consolidated order

Groups of medication requests used to order medications from an external pharmacy and to manage patient-specific inventory.

# DAA

Dose Administration Aid (DAA) is the term used for packaging that organises doses of medication according to when they should be taken.

### **Dataset**

A collection of related clinical item types, qualifiers and recall types.

### Encounter

A meeting between a health provider and a patient.

# **Encounter mode**

Either the means of delivering a health service, for example *Telephone*; or the type of physical place at which a health service is delivered, for example, *School*.

# Encounter place

Either a Service Encounter Place, where patient contacts occur; or an Administrative Encounter Place, a concept that defines a group of encounter places for administrative or reporting purposes. The Service Encounter Place is the physical place at which a service is delivered, or the physical place from which a service is delivered, for example, Millennium Health Service Clinic. Each place is categorised into one or more Modes.

# Episode

When a condition is diagnosed it may be classified as a FIRST, NEW, or ONGOING episode.

# Health Centre Prescribing

Health Centre Prescribing (HCP) or Rural Prescribing is a workflow used in the NT, where instead of PBS scripts, a single consolidated script is printed for all regular medications for a patient.

## Immunisation Provider

The provider who administered a vaccine to an individual.

### Last consolidated order date

For the encounter place, the most recent date at which a consolidated order was ordered.

# **LEMI**

From Active Ingredient Prescribing legislation, a list of excluded medicinal items (LEMI) for which Communicare does not include the generic components. The LEMI includes non-medicinal items such as bandages, or medications with four or more active ingredients.

# **LMBC**

From Active Ingredient Prescribing legislation, a list of medicines for brand consideration (LMBC), for which providers should consider prescribing by brand. For example, medications that are not bioequivalent.

# Locality

A list of places used in patient addresses. Initial localities are taken from Australia Post localities, but additional localities may be defined, for example, for a local community.

# Locality group

Where several localities are combined for reporting purposes. For example, Northern Region, South of River, Inner City, and so on.

# Medication request

Medication requests combine a patient's medications into a bulk-order prescription for sending to a pharmacy for dispensing.

# Medication summary

A list of a patient's currently active medications.

# Mode

See Encounter mode (on page 25).

# National Cancer Screening Register

Communicare integrates with the National Cancer Screening Register (NCSR).

# Once off medication

A medication typically prescribed for acute clinical presentations, which the patient will take until the course is complete. Once off medications are removed from the Medication Summary after their duration has elapsed. Once off medications may also be described as Short Course medications.

# **Place**

See Encounter place (on page 25).

### Provider

Anyone who provides health care for a patient, such as a doctor, health worker, nurse, and so on.

# Qualifier

A measurement associated with a Clinical Item

# Query

An instruction to retrieve statistics from the database.

# Regular medication

A medication typically prescribed for a chronic disease, which the patient would be expected to take continually. Regular medications are displayed on the Medication Summary until they are explicitly stopped.

# Report

The results of a query about data in the database.

# Service recording

A record of a patient's services, such as clinic visits, home visits or other.

# Supply

The act of providing medication to a patient or their carer.

# Topic

A grouping of Clinical Items into health or medical-related categories.

# Vaccine Provider

A medical practitioner or person who is recognised by Services Australia as being a provider of vaccinations to individuals, according to the Australian Immunisation Register Act 2015.

# Walk-in patient

Patients who arrive without an appointment.

# Index

```
cardiovascular disease 5, 9
chronic kidney disease 5, 9
CKD 5, 9

diabetes 5, 9

G

George Institute 5
George Institute HealthTracker 7, 9

H

HealthTracker 5, 7, 9
help 21
helpdesk 21

S

support 21
```

# Notices, acknowledgements and attributions

### **Notices**

If using the Australian Immunisation Register integration: *Participating health professionals may utilise the services and information provided including personal information only in accordance with National (Privacy Act 1988, Health Insurance Act 1973, Australian Immunisation Register Act 2015 and other relevant legislation), State or Territory legislation, Policy and Guidelines.* 

In Communicare V21.3 and later, to support Services Australia interactions, your patients' relevant personal information is encrypted and sent from your Communicare server to Services Australia web services via Communicare Next Generation. The data is retained by Communicare Next Generation. Communicare Next Generation is hosted on Microsoft Azure cloud services, in highly secure data centres based in Australia (Sydney, Canberra, Melbourne) which meet the Australian Standards for Information Security. Microsoft has been awarded Certification for Protected data in Australia. For more information about how Telstra Health manages personal information, see our privacy policy.

In Communicare V22.1 and later, to support ePrescribing interactions, your patients' relevant personal information is encrypted and sent from your Communicare server to an ETP service, such as eRx, via Communicare Next Generation. The data is retained by Communicare Next Generation. Communicare Next Generation is hosted on Microsoft Azure cloud services, in highly secure data centres based in Australia (Sydney, Canberra, Melbourne) which meet the Australian Standards for Information Security. Microsoft has been awarded Certification for Protected data in Australia. For more information about how Telstra Health manages personal information, see our privacy policy.

In Communicare V22.1 and later, for printed PBS prescriptions, your patients' relevant personal information is encrypted and sent from your Communicare server to an ETP service, such as eRx, via Communicare Next Generation. The data is retained by Communicare Next Generation. Communicare Next Generation is hosted on Microsoft Azure cloud services, in highly secure data centres based in Australia (Sydney, Canberra, Melbourne) which meet the Australian Standards for Information Security. Microsoft has been awarded Certification for Protected data in Australia. For more information about how Telstra Health manages personal information, see our privacy policy.

# Acknowledgements

NPS MedicineWise, Specifications for national Key Performance Indicators and Online Services Reporting. Sydney: NPS MedicineWise, 2021

# Image attributions

- Icons made by Flat Icons from http://www.flaticon.com.
- Icons made by catkuro from http://www.flaticon.com.
- Icons made by Surang from http://www.flaticon.com.
- Icons made by Freepikhttp://www.flaticon.com.